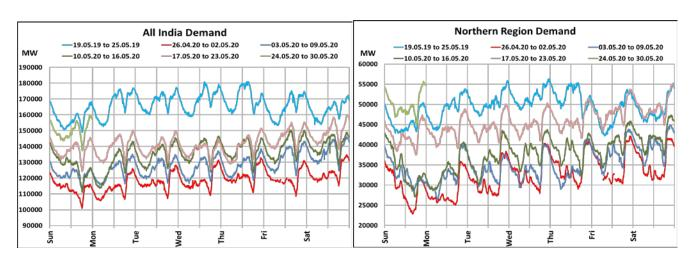
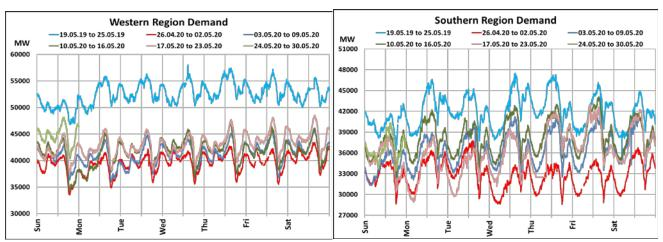
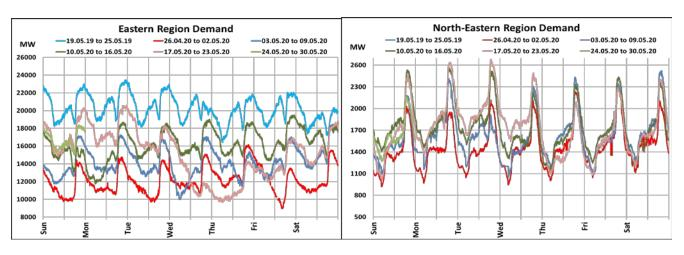


All-India and Region-wise Weekly Demand Patterns during Management of COVID -19







Date	Energy Consumption (GWh)					
	Northern Region	Western Region	Southern Region	Eastern Region	North-Eastern Region	All India
18-May-20	1049	1040	834	428	46	3397
19-May-20	1065	1050	837	405	48	3405
20-May-20	1087	1052	898	294	45	3375
21-May-20	1109	1076	932	269	37	3423
22-May-20	1164	1087	954	325	39	3569
23-May-20	1192	1095	959	369	41	3656
24-May-20	1201	1100	938	396	39	3675

22 March 2020: Janta Curfew

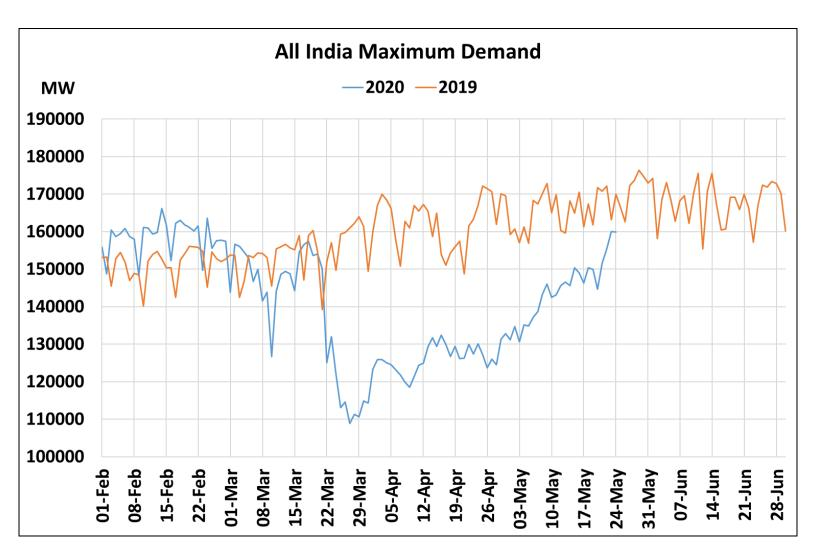
25 March – 14 April 2020: All-India containment measures vide MHA order no. 40-3/2020-DM-I(A)

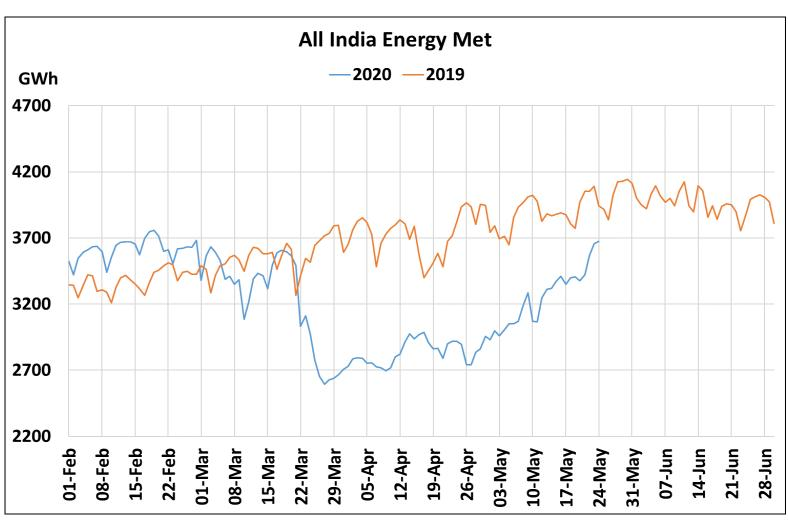
5 April 2020: Lighting switch off event at 21:00 hrs for 9 minutes

14 April – 31 May 2020: Extension of all-India containment measures



All-India Maximum Demand and Energy Met during Management of COVID -19 in comparison to 2019





22 March 2020: Janta Curfew

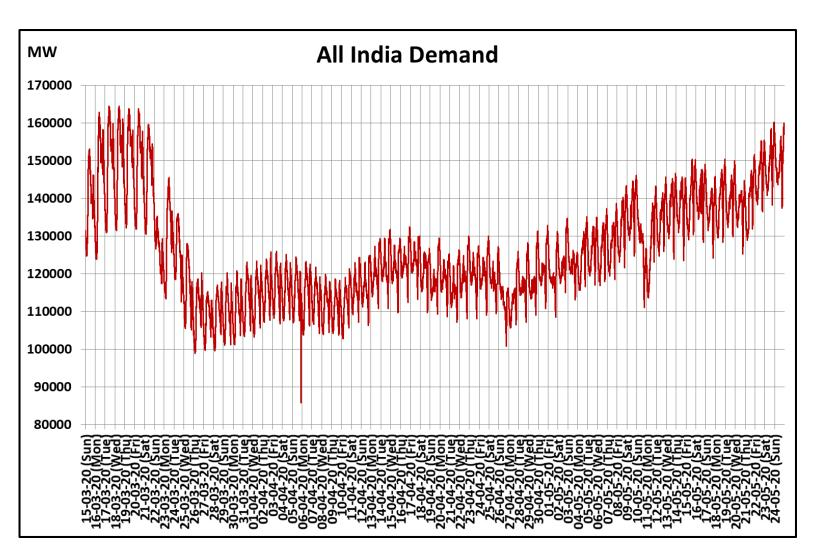
25 March – 14 April 2020: All-India containment measures vide MHA order no. 40-3/2020-DM-I(A)

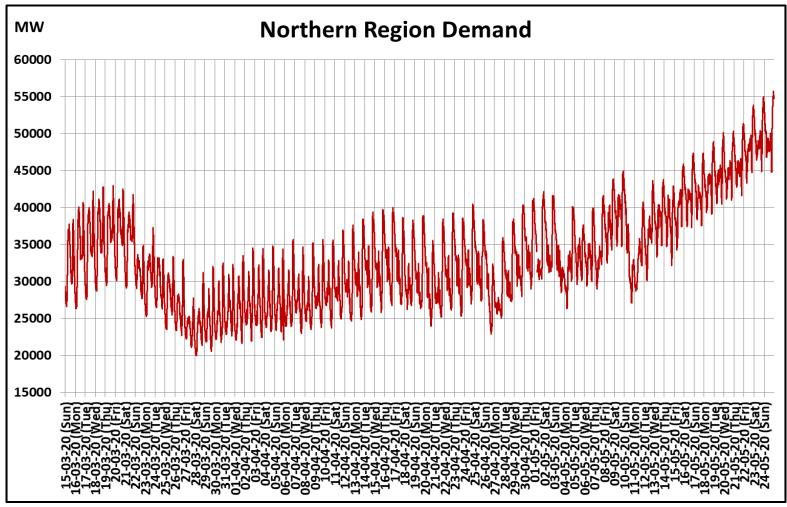
5 April 2020: Lighting switch off event at 21:00 hrs for 9 minutes

14 April – 3 May 2020: Extension of all-India containment measures



All-India and Region-wise Continuous Demand Patterns during Management of COVID -19





22 March 2020: Janta Curfew

25 March – 14 April 2020: All-India containment measures vide MHA order no. 40-3/2020-DM-I(A)

5 April 2020: Lighting switch off event at 21:00 hrs for 9 minutes

14 April – 3 May 2020: Extension of all-India containment measures

