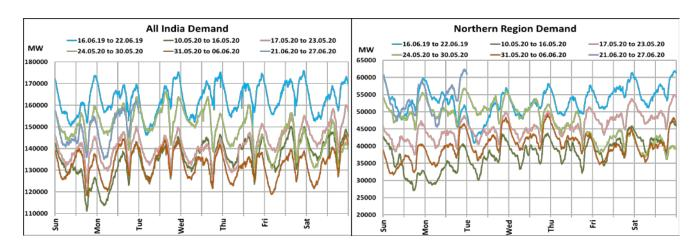
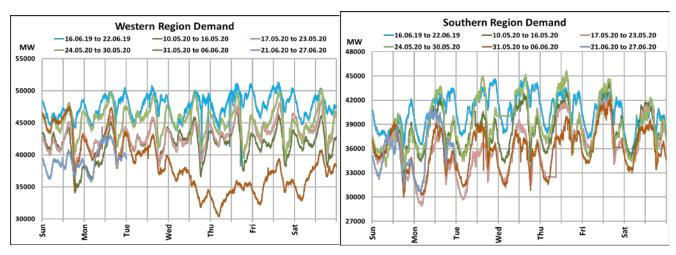
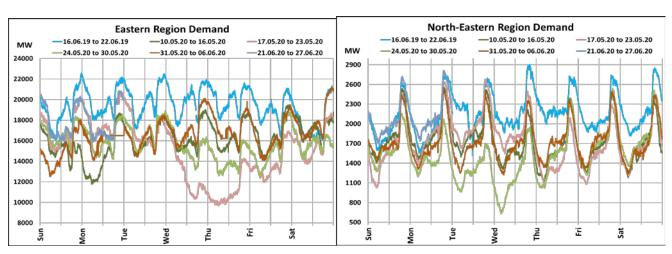


All-India and Region-wise Weekly Demand Patterns during Management of COVID -19







	Energy Consumption (GWh)					
Date	Northern Region	Western Region	Southern Region	Eastern Region	North-Eastern Region	All India
16-Jun-20	1388	951	891	406	52	3687
17-Jun-20	1412	936	882	413	50	3694
18-Jun-20	1438	950	881	415	47	3731
19-Jun-20	1425	964	895	432	51	3767
20-Jun-20	1358	977	901	432	52	3719
21-Jun-20	1270	949	861	418	50	3549
22-Jun-20	1294	980	881	419	52	3625

22 March 2020: Janta Curfew

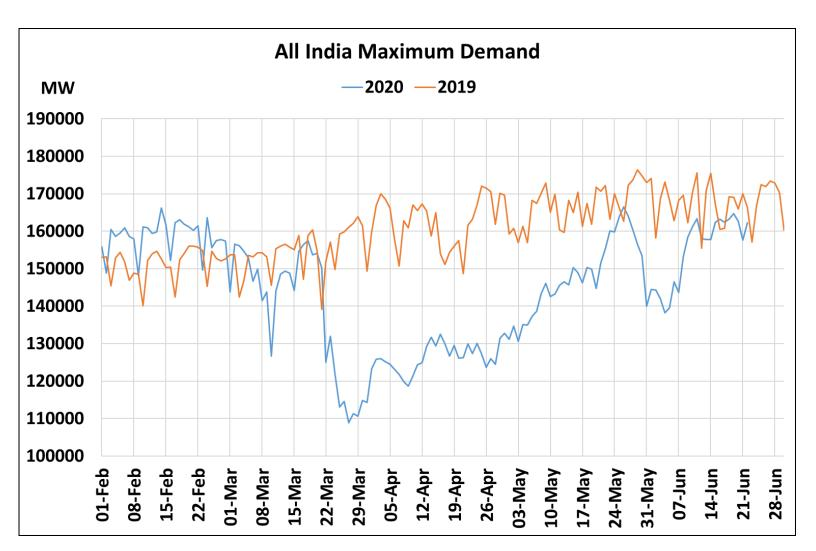
25 March – 14 April 2020: All-India containment measures vide MHA order no. 40-3/2020-DM-I(A)

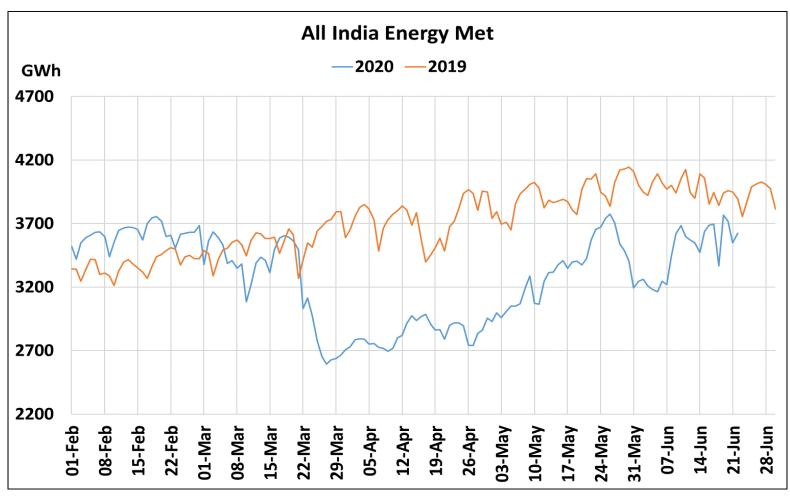
5 April 2020: Lighting switch off event at 21:00 hrs for 9 minutes

14 April – 31 May 2020: Extension of all-India containment measures



All-India Maximum Demand and Energy Met during Management of COVID -19 in comparison to 2019





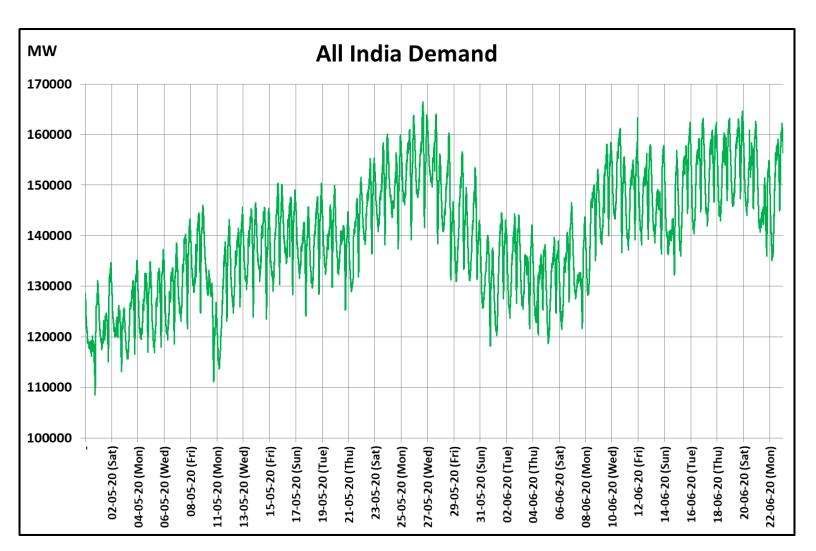
22 March 2020: Janta Curfew

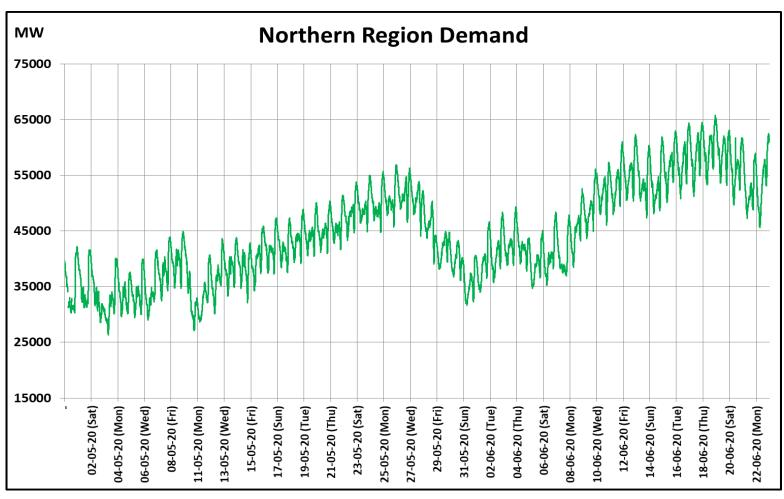
25 March – 14 April 2020: All-India containment measures vide MHA order no. 40-3/2020-DM-I(A) 5 April 2020: Lighting switch off event at 21:00 hrs for 9 minutes

14 April – 31 May 2020: Extension of all-India containment measures



All-India and Region-wise Continuous Demand Patterns during Management of COVID -19





22 March 2020: Janta Curfew

25 March – 14 April 2020: All-India containment measures vide MHA order no. 40-3/2020-DM-I(A) 5 April 2020: Lighting switch off event at 21:00 hrs for 9 minutes

14 April – 3 May 2020: Extension of all-India containment measures

