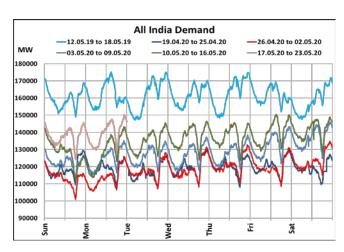
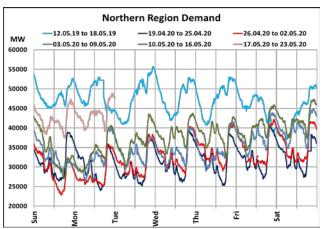
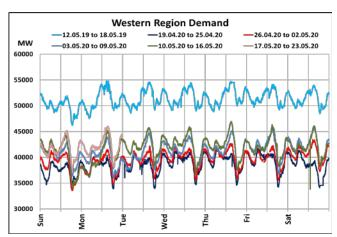
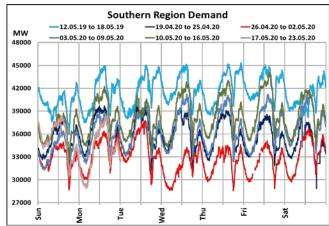


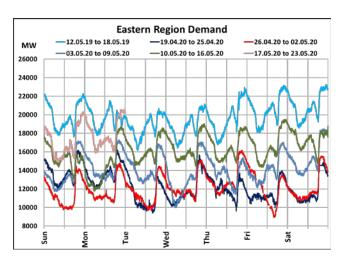
All-India and Region-wise Weekly Demand Patterns during Management of COVID -19

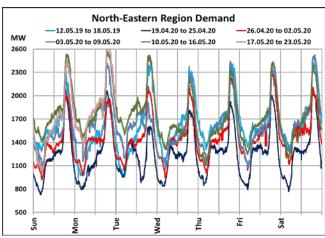












Date	Energy Consumption (GWh)					
	Northern Region	Western Region	Southern Region	Eastern Region	North-Eastern Region	All India
12-May-20	876	1034	911	382	45	3248
13-May-20	931	1030	922	392	39	3313
14-May-20	929	1030	927	395	39	3320
15-May-20	971	1030	931	401	39	3373
16-May-20	1008	1031	917	415	39	3409
17-May-20	1016	1021	862	411	39	3349
18-May-20	1049	1040	834	428	46	3397

22 March 2020: Janta Curfew

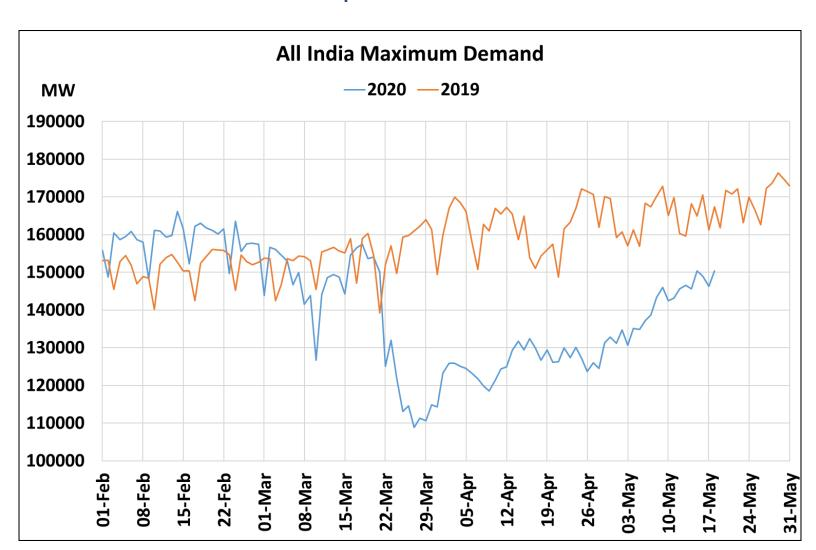
25 March – 14 April 2020: All-India containment measures vide MHA order no. 40-3/2020-DM-I(A)

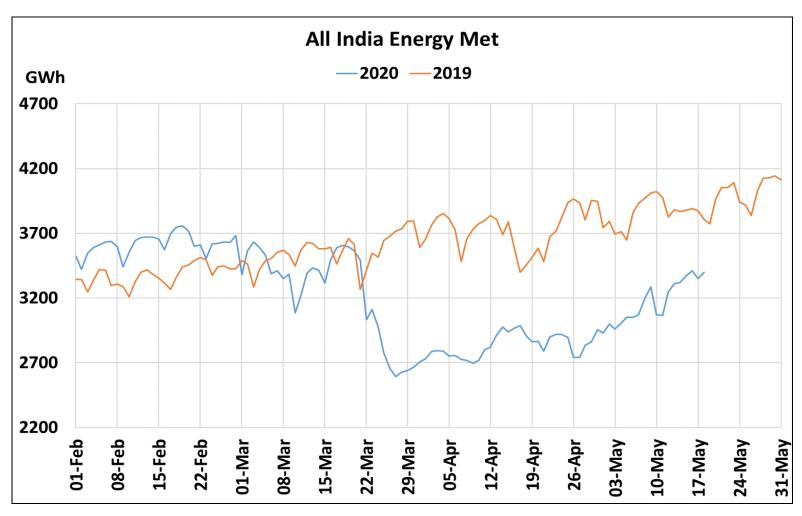
5 April 2020: Lighting switch off event at 21:00 hrs for 9 minutes

14 April – 31 May 2020: Extension of all-India containment measures



All-India Maximum Demand and Energy Met during Management of COVID -19 in comparison to 2019





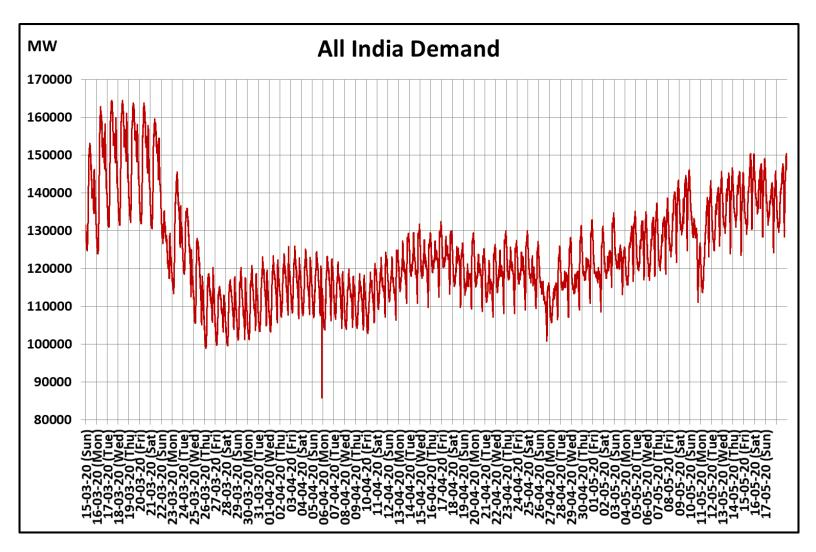
22 March 2020: Janta Curfew

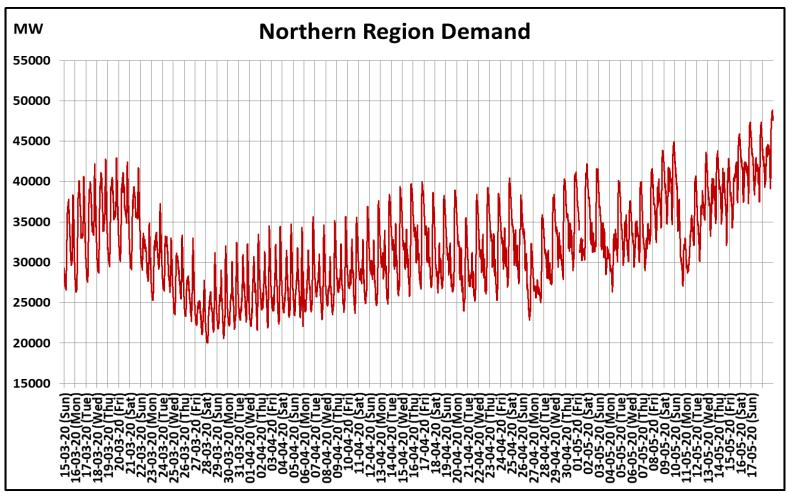
25 March – 14 April 2020: All-India containment measures vide MHA order no. 40-3/2020-DM-I(A) 5 April 2020: Lighting switch off event at 21:00 hrs for 9 minutes

14 April – 3 May 2020: Extension of all-India containment measures



All-India and Region-wise Continuous Demand Patterns during Management of COVID -19





22 March 2020: Janta Curfew

25 March – 14 April 2020: All-India containment measures vide MHA order no. 40-3/2020-DM-I(A)

5 April 2020: Lighting switch off event at 21:00 hrs for 9 minutes

14 April – 3 May 2020: Extension of all-India containment measures

