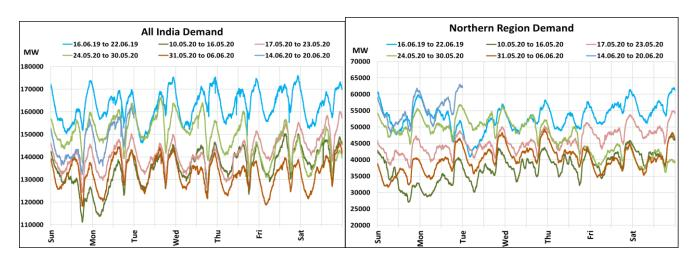
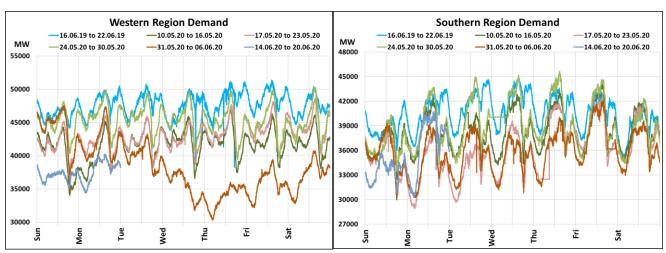
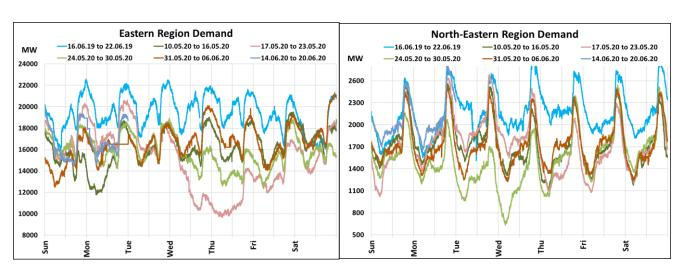


All-India and Region-wise Weekly Demand Patterns during Management of COVID -19







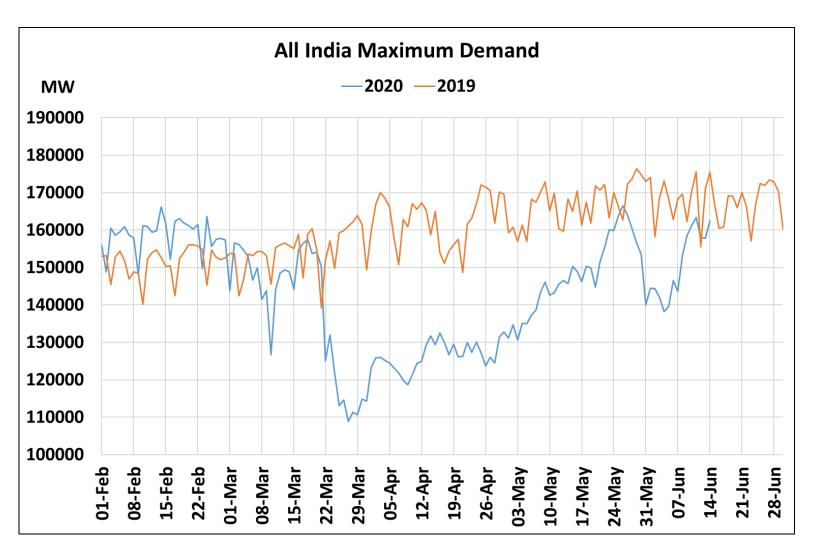
	Energy Consumption (GWh)					
Date	Northern Region	Western Region	Southern Region	Eastern Region	North-Eastern Region	All India
09-Jun-20	1188	997	931	452	51	3618
10-Jun-20	1260	1011	899	461	52	3683
11-Jun-20	1291	983	821	451	51	3597
12-Jun-20	1322	968	804	429	49	3572
13-Jun-20	1304	940	835	420	50	3548
14-Jun-20	1285	909	823	408	49	3474
15-Jun-20	1359	931	891	408	50	3640

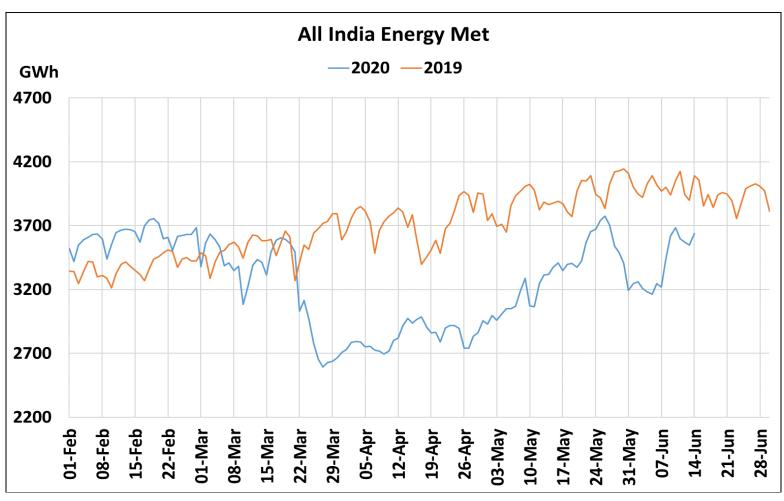
²² March 2020: Janta Curfew

25 March – 14 April 2020: All-India containment measures vide MHA order no. 40-3/2020-DM-I(A)



All-India Maximum Demand and Energy Met during Management of COVID -19 in comparison to 2019



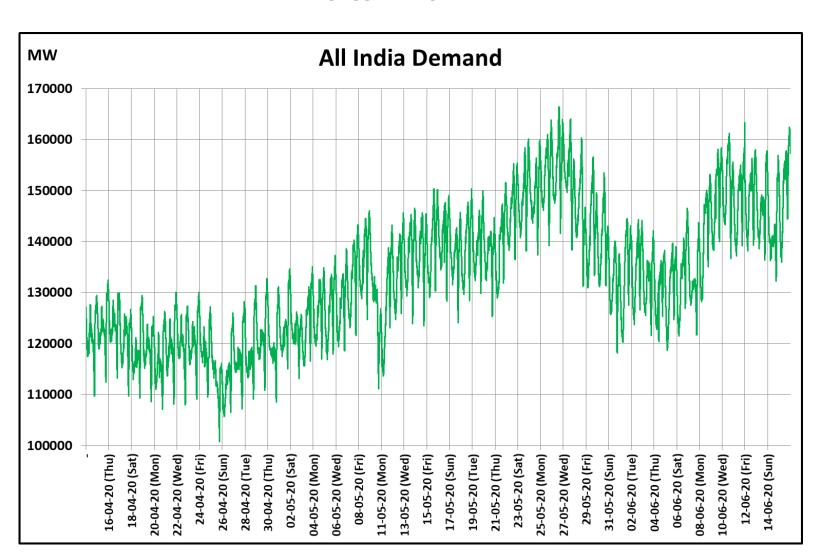


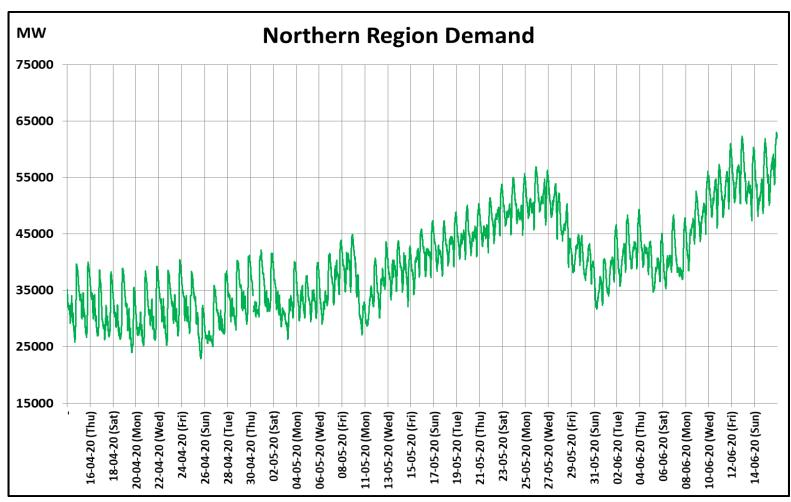
22 March 2020: Janta Curfew

25 March – 14 April 2020: All-India containment measures vide MHA order no. 40-3/2020-DM-I(A) 5 April 2020: Lighting switch off event at 21:00 hrs for 9 minutes



All-India and Region-wise Continuous Demand Patterns during Management of COVID -19





22 March 2020: Janta Curfew

25 March – 14 April 2020: All-India containment measures vide MHA order no. 40-3/2020-DM-I(A) 5 April 2020: Lighting switch off event at 21:00 hrs for 9 minutes

14 April – 3 May 2020: Extension of all-India containment measures

