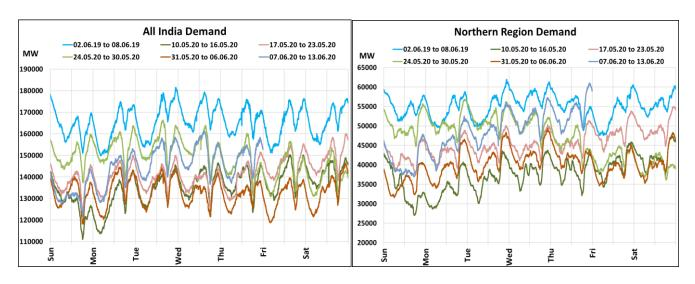
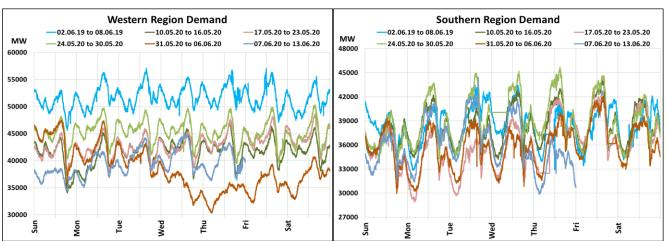
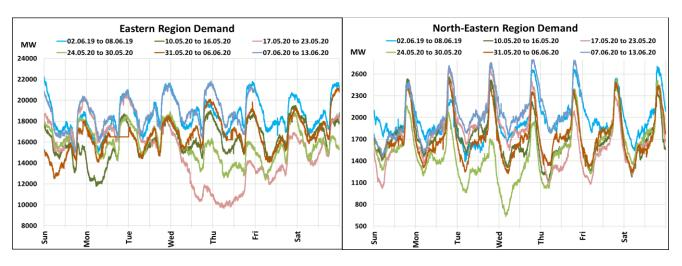


All-India and Region-wise Weekly Demand Patterns during Management of COVID -19







	Energy Consumption (GWh)					
Date	Northern Region	Western Region	Southern Region	Eastern Region	North-Eastern Region	All India
05-Jun-20	941	890	904	387	43	3164
06-Jun-20	982	911	887	427	41	3248
07-Jun-20	985	914	848	428	45	3220
08-Jun-20	1095	957	906	437	47	3441
09-Jun-20	1188	997	931	452	51	3618
10-Jun-20	1260	1011	899	461	52	3683
11-Jun-20	1291	983	821	451	51	3597

²² March 2020: Janta Curfew

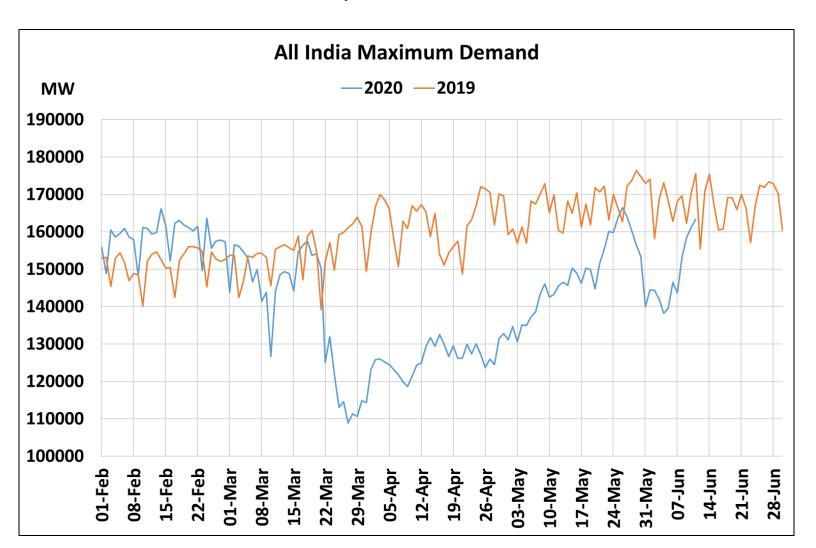
²⁵ March – 14 April 2020: All-India containment measures vide MHA order no. 40-3/2020-DM-I(A)

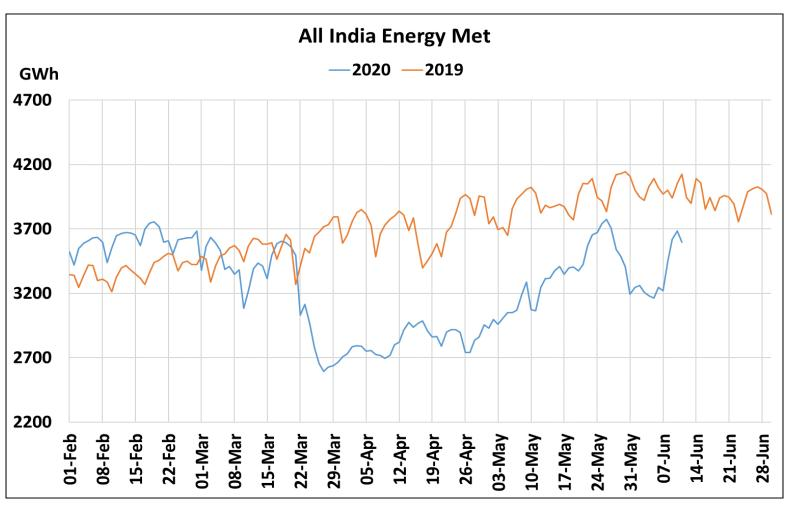
⁵ April 2020: Lighting switch off event at 21:00 hrs for 9 minutes

¹⁴ April – 31 May 2020: Extension of all-India containment measures



All-India Maximum Demand and Energy Met during Management of COVID -19 in comparison to 2019





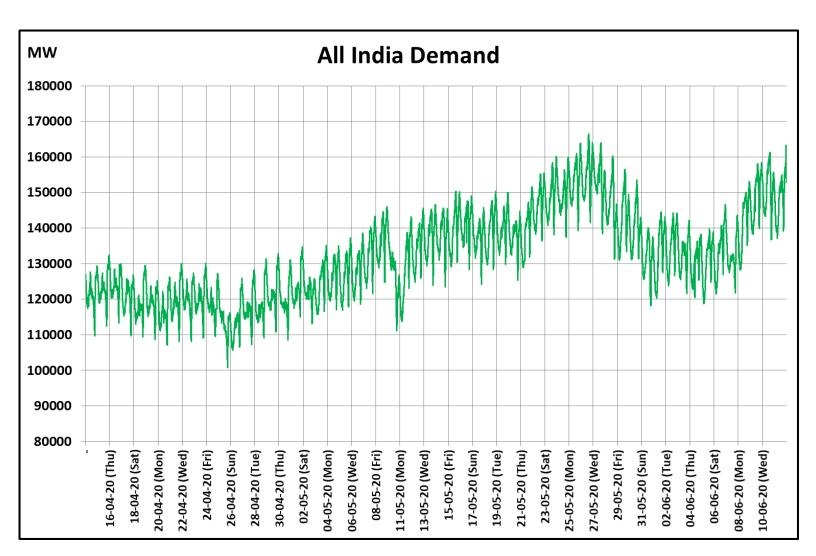
22 March 2020: Janta Curfew

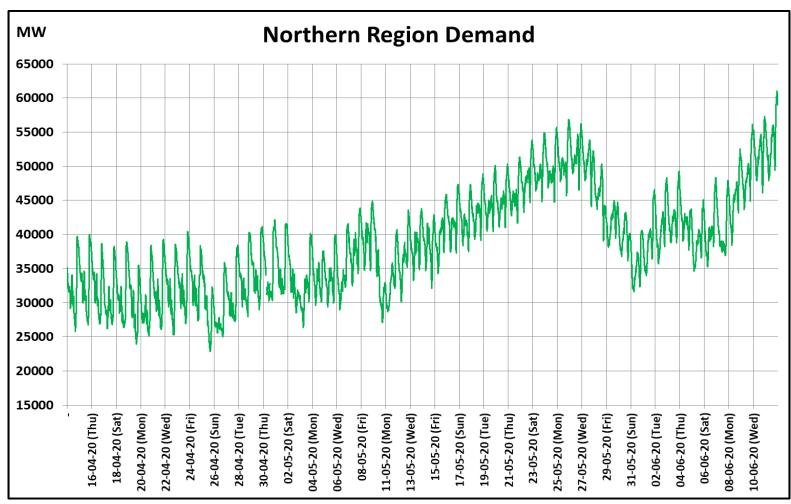
25 March – 14 April 2020: All-India containment measures vide MHA order no. 40-3/2020-DM-I(A) 5 April 2020: Lighting switch off event at 21:00 hrs for 9 minutes

14 April – 31 May 2020: Extension of all-India containment measures



All-India and Region-wise Continuous Demand Patterns during Management of COVID -19





22 March 2020: Janta Curfew

25 March – 14 April 2020: All-India containment measures vide MHA order no. 40-3/2020-DM-I(A) 5 April 2020: Lighting switch off event at 21:00 hrs for 9 minutes

14 April – 3 May 2020: Extension of all-India containment measures

